
#### WALKTHROUGH V I D E O



## **KB LOUNGE** RESTAURANT & COCKTAIL BAR

### RESTAURANT FACADE



The KB Lounge signage features a sleek black background with a gold logo, emphasizing luxury and visibility.

The main sign displays the logo, phone number, and "Restaurant & Cocktail Bar" in a clean, modern style.

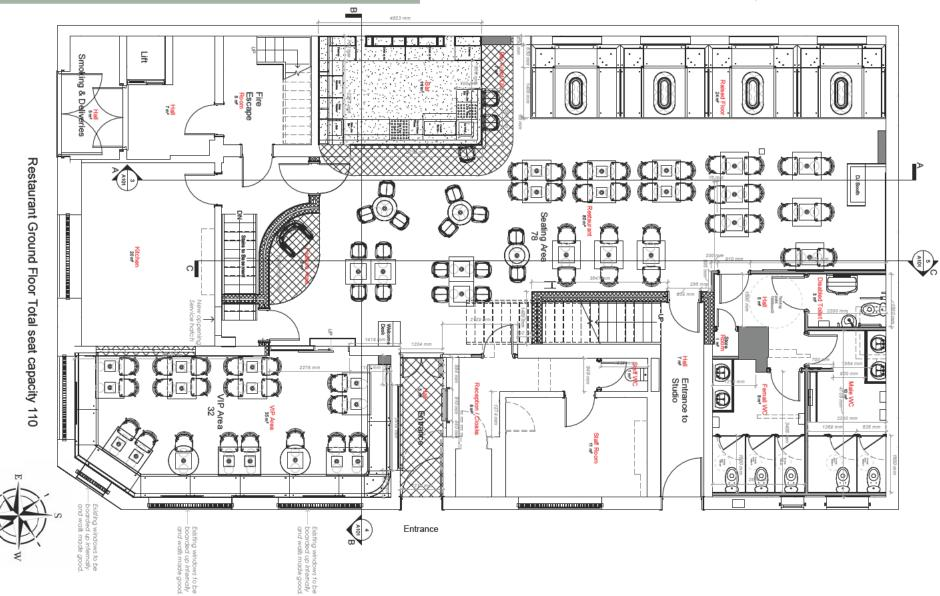
Side-hanging signs on both sides of the building mirror this design, ensuring the venue is easily identifiable from all directions.

The consistent use of gold on black ties the exterior signage together, creating a refined and cohesive brand presence.



## KB LOUNGE

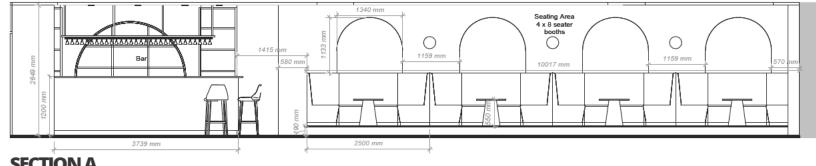
### GROUND FLOOR FLOOR PLAN



Drawings not to scale - used only for presentation purpose.

## **KB LOUNGE** INTERIOR

### **MAIN DINING HALL**



### **SECTION A**

Artificial Areca palms placed in the corners of booth seating seamlessly tie together with the arch-patterned wallpaper, creating a cohesive and inviting ambiance.



The Mood Light combines black and brass elements in a modern yet timeless design, perfect for adding refined elegance.



**Oval Stone Coffee Table** with Pedestal Chrome Base - Scratch Resistant -Black/ Gold Black/ Gold.

KB

and reinforcing brand identity.

Drawings not to scale used - only for presentation purpose.





The accent wallpaper within the alcove arches showcases a rich green backdrop with palm designs, bringing a tropical theme that radiates sophistication



The illuminated arches serve as a striking focal point, highlighting the space and casting a warm, inviting glow.

### **THE BAR**



Green metro tiles framing the arched shelving offer a contemporary twist.



Marble effect laminate Table tops with gold edging.



LED light strip.





Sleek metal frame with glass shelves, mirrored backs, and





Translucent Stone illuminated arch shelving back.



Brar Front - Ribbed paneling with Brass plinth. LVT Glue down tile around the bar.







### **PERFORMANCE AREA**

### **KB LOUNGE INTERIOR**

### **PERFORMANCE AREA**



The performance wall features painted wood slats that create distinct sections for the artificial plants and mirrors, adding depth and visual interest.

displays the KB logo on the front.







### **FEATURE WALL**

Кв

### **KB LOUNGE INTERIOR**

### **FEATURE WALL**



Featuring gold humming birds






A gold-framed cage chair with custom embroidered cushions creates an ideal photo backdrop, adding a touch of luxury and style to the feature wall.



The feature wall is adorned with artificial foliage panels accented by pink blossoms, creating a vibrant and lush display.



The feature wall area is defined by tiled flooring that forms a curved pattern, echoing the curve of the wall and enhancing the overall design cohesion.



### **VIP ROOM**

# KB LOUNGE

### **VIP ROOM**



Artificial Bougainvillea garlands are used to add visual interest and a touch of fuchsia color, highlighting and surrounding the KB logo.



A wall mural, designed to be reflected in the mirrors around the room, adds an artistic focal point and amplifies the sense of space.



The VIP room features custom embroidered pillows in rich green and fuchsia velvet, each bearing the KB logo, adding a personalized touch of elegance.



blue velvet fluted booth seating, with LED lights running along the back, creating a stylish and inviting ambiance.



Large arched mirrors are incorporated to add depth to the room, continuing the arch motif from the main dining hall and enhancing the overall design cohesion.





0: Male WC 10 m<sup>2</sup> 0) 3 m<sup>2</sup> 2 0 Maie WC 3406 Femail WO Hall 5 m³ 0) Tuning pane 1500 mm 1600  $\bigcirc$  $\bigcirc$ 

Turning point .

#### Female- 3 toilets, 2 washbasins. **TOILETS LAYOUT**

Roon 1 m<sup>3</sup>

Blue herringbone tile effect PVC boards create a

walls are painted in a soft sky blue.

striking feature wall in the toilets, complemented by

modern black and gold wall lights. The surrounding

~1500 mm v

121-240 seats: Male-2 toilets, 3 urinals, 2 washbasins. Female- 4 toilets, 3 washbasins.

**KB LOUNGE** 

TOILETS REQUIRED BASED ON

THE SEATING CAPACITY

Male - 1 toilet, 2 urinals, 1

INTERIOR

TOILETS

61-120 seats:

washbasin.

Toilet cubicles, vanity units and IPS Duct Panelling can

be ordered custom made for easy installation.

Drawings not to scale - used only for presentation purpose.

Accessible WC Male WC

**Toilet Section A1** 1500 Accessible WC

**Toilet Section A2** 3

Door to Male W



### **Toilet Section C2**



"Altro Walkway - Black VM20892 Safety Flooring is ideal for toilet areas for enhanced safety and durability. The flooring must be coved along the sides for a seamless, hygienic finish that prevents water buildup. Its slip-resistant properties make it ideal for wet environments.



