# Building a Partnership with Mexico

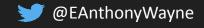


E. Anthony Wayne

Career Ambassador (ret.)

Public Policy Fellow at the Wilson Center

wayneea@gmail.com

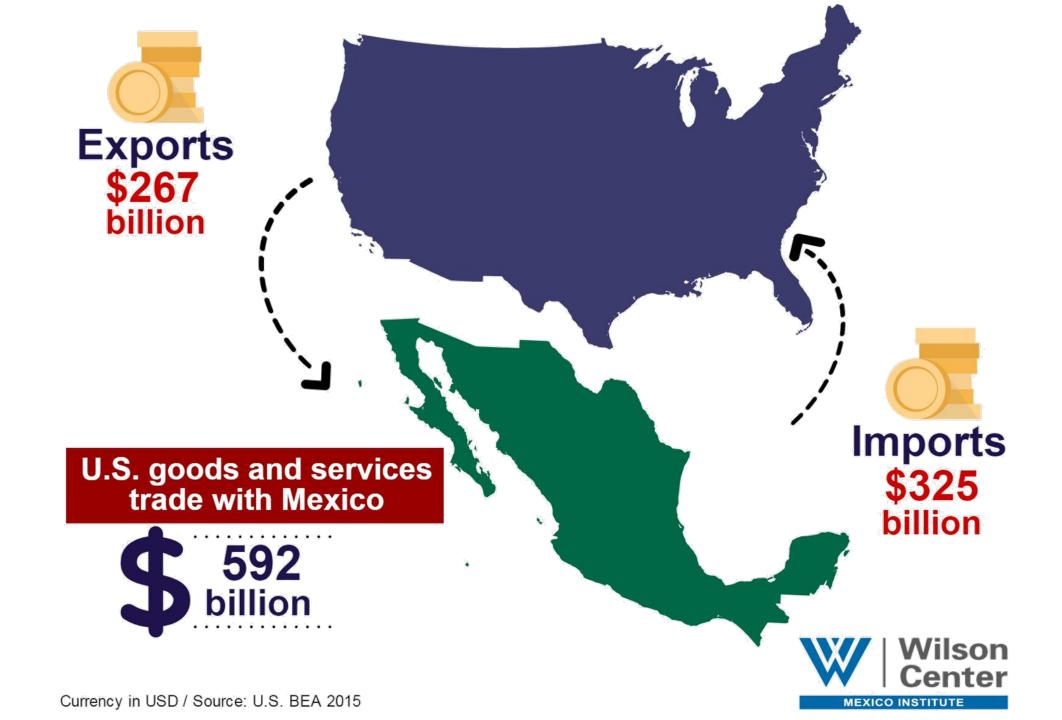




# **Building a Partnership with Mexico**



- U.S.-Mexico ties touch more lives daily than any other country in the world,
   via trade, border connections, tourism, and family ties.
- There are an estimated 35 million U.S. citizens of Mexican heritage.
- We have a common 1990-mile border (3,201 km) and a shared environment.
- Today's government-to-government collaboration is unprecedented.



# U.S. trades over \$1 million per minute with Mexico



# Trade has grown about 35% since 2010

# Mexico

2<sup>nd</sup> largest export market

3<sup>rd</sup> largest trading partner

# Mexico

# 1<sup>st</sup> or 2<sup>nd</sup> export market for 23 U.S. States

# Mexico's FTA's provide access to 46 countries



Note: BTS database includes only entry query to the U.S. Therefore, the result is an estimate of twoway border crossings per day



# The flow of Mexican immigrants is at its lowest level since the 1990s



The number of
Mexican immigrants
residing in the U.S. has
continued to
drop since 2007



In FY 2015, the number of apprehensions of Mexican unauthorized immigrants declined 18% from FY 2014



Sources: CBP Border Security Report. Fiscal Year 2015 Pew Research Center. "More Mexicans Leaving than Coming to the U.S." (2015)

# **Examples of Cooperation**

# Areas of U.S.-Mexico Bilateral Work



- Economic competitiveness
- Education
- Energy
- Environment and climate change
- Border management
- Public security and justice collaboration
- Fighting drug trafficking
- Counter-terrorism
- Health issues
- Human rights
- Central America and the region
- Joint work in the UN, G20, OECD and OAS
- Consular issues

#### **Trilateral Work with Canada**



- North American Climate, Clean Energy, and Environment Partnership and Action Plan
- North America Caucus on regional and global priorities
- Trilateral Trusted Traveler Program

# Serious Challenges to Address

U.S. drug demand and druggang violence in Mexico

**Terrorism** 

**Criminal networks** 

**Illegal immigration** 

Corruption

Social inequality and poverty in Mexico

Building stronger justice and law enforcement institutions

# **Avoid Simplistic Answers or Solutions**

# A Strategic Perspective

# North America's Geo-Strategic Situation

- Mexico and Canada provide extra layers of defense against threats like terrorism and pandemics.
- Mexico and Canada provide a continental economic foundation for global economic competition.

 There is an opportunity to re-conceptualize borders to enhance security and prosperity.

### North America v. Rest of the World

European Union

Policy struggles among 26 members

**Brexit** 

Migration crisis

Aggressive Russia

ISIS and terrorism

Russia

Fall in oil prices
Demographic decline

China

Serious economic and social challenges

A decade of non-growth Chinese maritime claims

Japan

War Terrorism Middle East & South West Asia

Economic and political crises

South America

Economic growth but serious internal challenges

India

# **Economic Security**

### North America's Trade in Goods and Services





Sources: IMF for goods trade and OECD and BEA for services trade in billions of dollars. 2015 services values repeat 2014 values, as 2015 figures were not available. Mexican services export data is substituted by U.S. and Canadian services import data.

# U.S. trades **\$3.56 billion** a day with Canada and Mexico



More than with all the **European Union** 1.9 times more than with **China** 

# Over 10 million U.S. jobs

are estimated to be supported by U.S.-MEX-CAN trade and investment

### **Bush Center: North America Competiveness Score Card**

#### **Key Comparisons**





#### North America (B+) and APEC (B)

APEC'S core strength is having the North American economies as members.

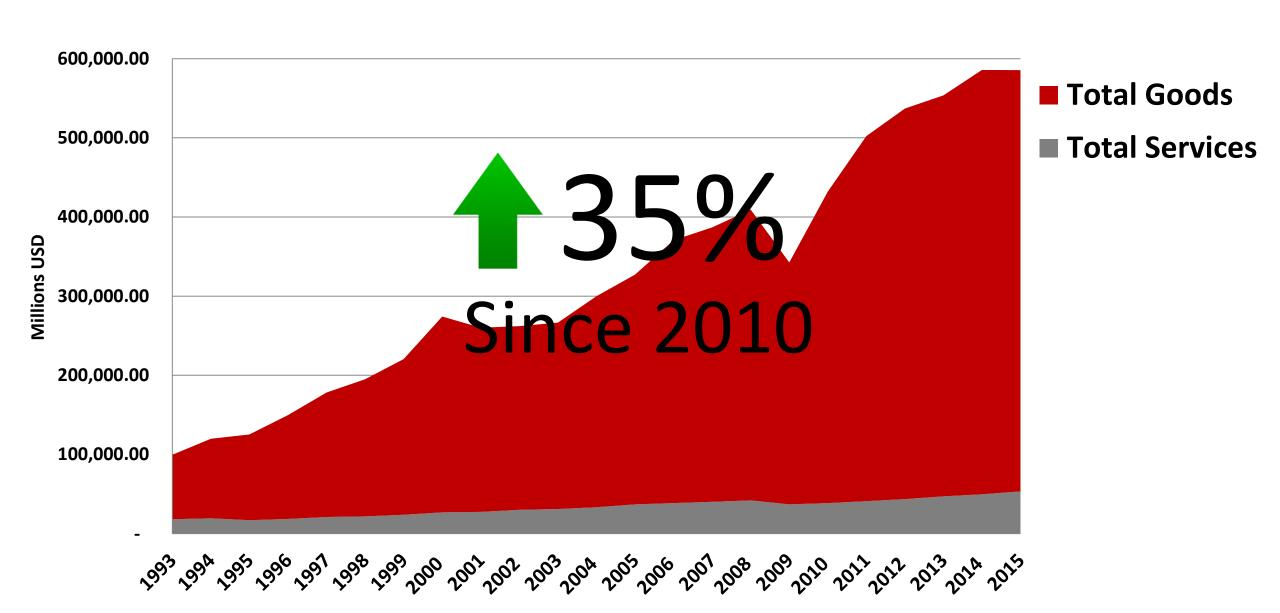




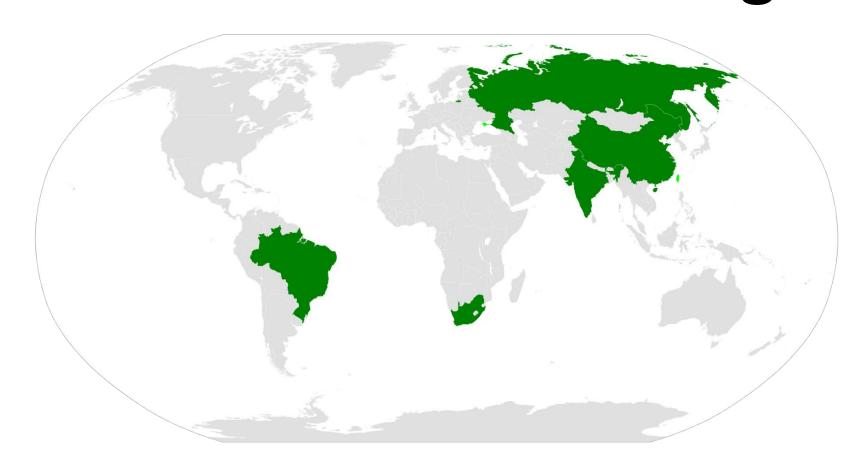
#### North America (B+) and European Union (B)

North America and the European Union are two of the most modern, developed trading blocs in the world, but North America has a healthy lead on the Scorecard.

### United States Trade with Mexico, 1993-2015



# U.S. sells more to Mexico than to all the **BRICS** countries together

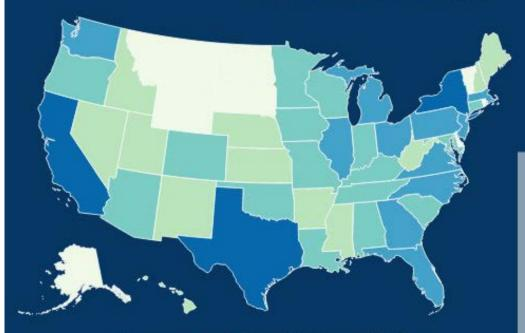


# Up to 4.9 million U.S. jobs are supported by sales to Mexico



57,000 U.S. companies sell to Mexico; 18,000 operate there

# U.S. Jobs that Depend on Trade with Mexico



Nearly 5 million jobs depend on trade with Mexico

#### U.S. Jobs by State

- 0-20,000
- 9 20,001-50,000
- 50,001-100,000
- 100,001-300,000
- <300,001</p>



#USMXEcon

Source: Wilson Center, Growing Together: Economic Ties between the United States and Mexico

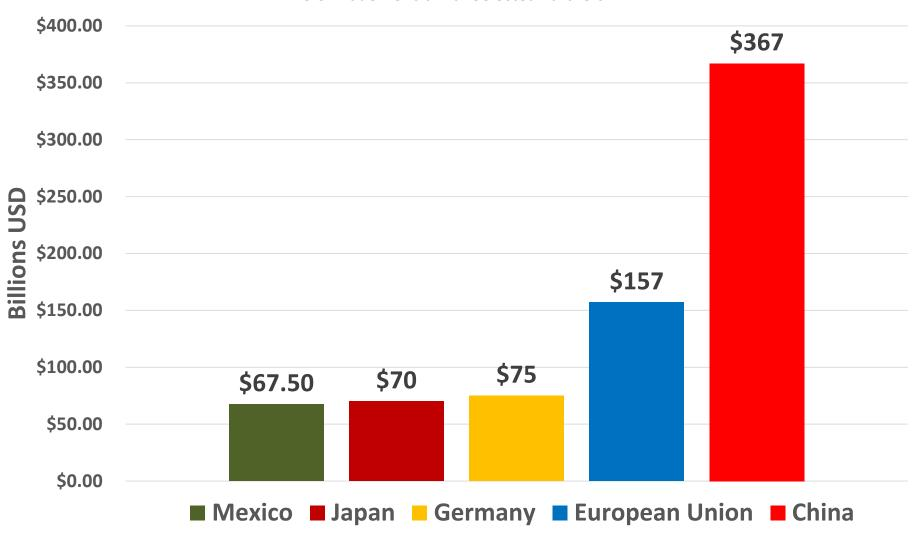
# U.S. trade deficit with Mexico dropped

43%

during 2010-2015

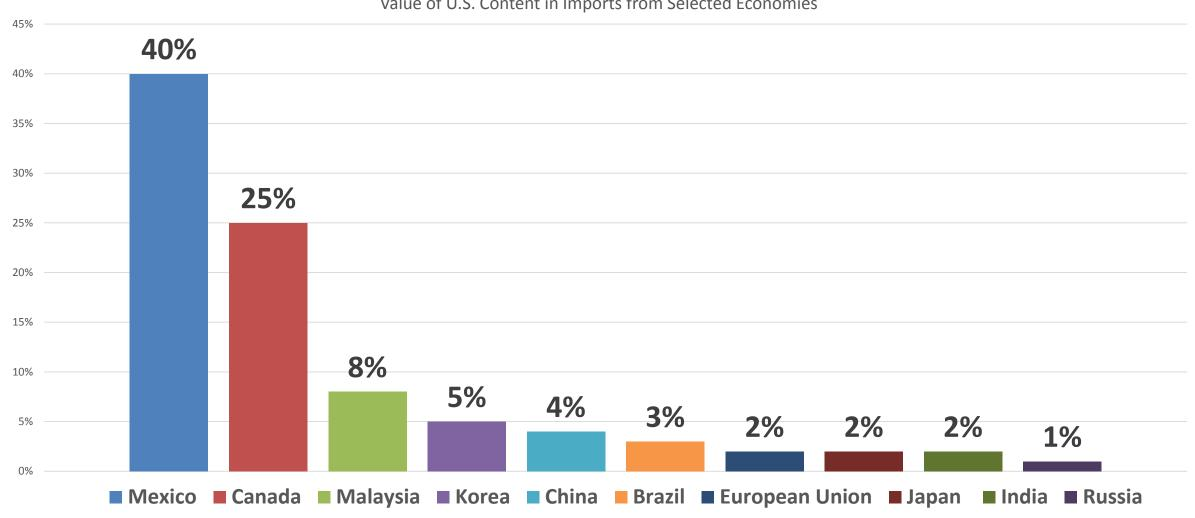
### **U.S. Trade in Goods Deficit**





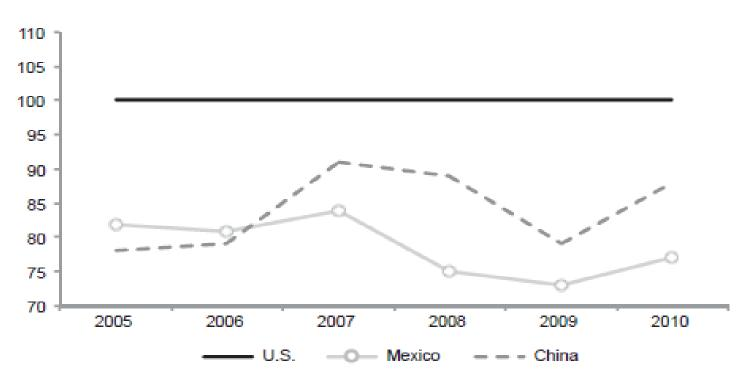
# More U.S. Content in Imports from Mexico than Other Countries

Value of U.S. Content in Imports from Selected Economies



### **Manufacturing Outsourcing Costs**

Figure 6. Manufacturing outsourcing costs<sup>a</sup> (index US = 100, 2005 - 2010)



<sup>a</sup> Alix Partners compares the components of the cost vector of different countries with a US base line for the production of a basket of parts which can be done anywhere with US inputs.

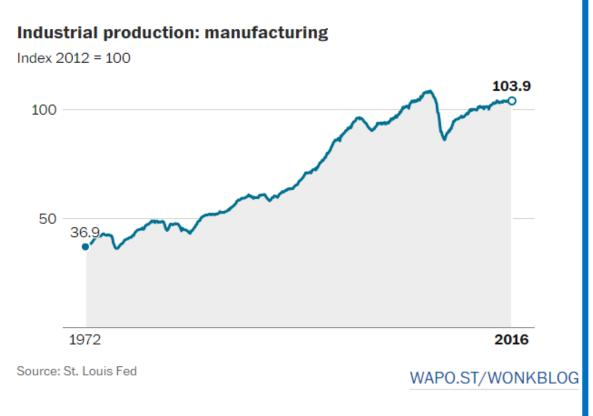
Source: Koopman et al. (2010) and Alix Partners (2011).

# Where have the jobs gone?

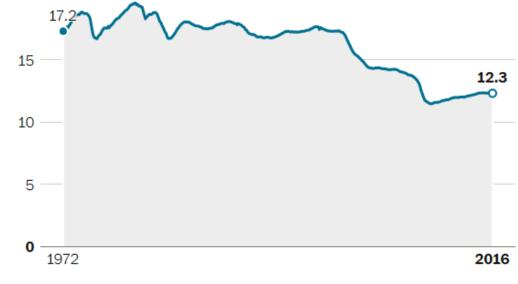
Competition from China

New Technology

### U.S. Manufacturing: Production vs. Jobs

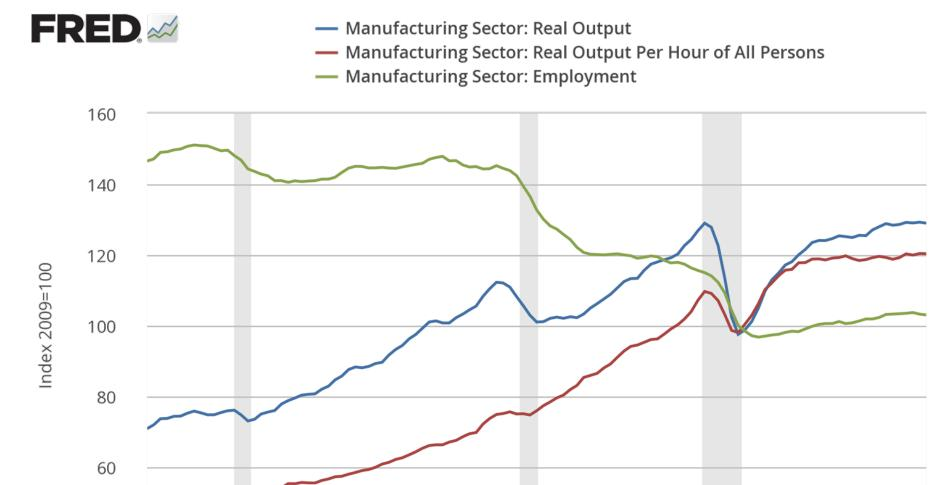


#### Manufacturing workers, millions





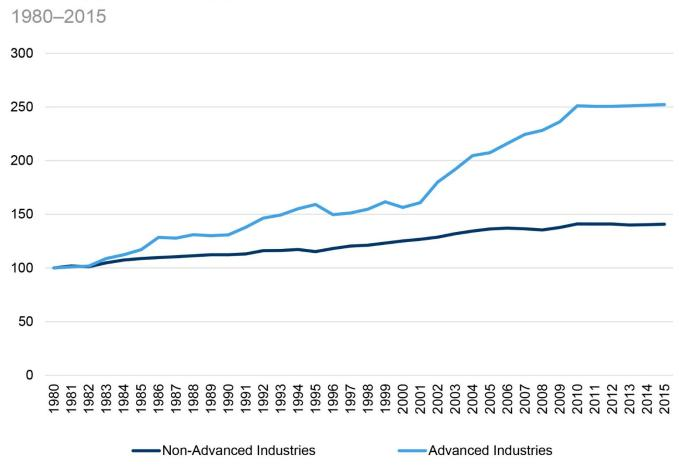
# U.S. Manufacturing Employment and Output



fred.stlouisfed.org myf.red/g/60De

### **Industry Productivity**

#### Industry productivity (1980=100)



Advanced
Industries

Non-Advanced
Industries

Source: Brookings Analysis of Moody's Analytics Data



# Making America more Competitive

**Immigration Reform** 

**Government Deficits** 

Regulation

**Corporate Taxes** 

**Innovation** 

Trade and Investment

Worker Retraining

Education

Transportation Infrastructure

# Investment

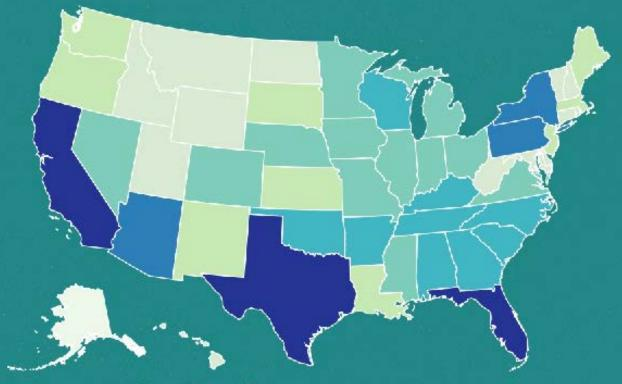


MEXICO INSTITUTE



Notes: FDI values are reported as accumulated stocks, rather than annual flows / Currency in USD, Source: U.S. BEA 2014 (latest data available)

# GROWING TOGETHER: U.S. Jobs Created by Mexican Investment



Mexican investment supports 123,000 U.S. jobs

#### U.S. Jobs by State

- **10,000 20,000**
- 5,000 10,000
- 2,000 5,000
- 1,000 2,000
- **500 1,000**
- less than 500



**#USMXEcon** 

Sources: Mexico Institute, Growing Together: Economic Ties between the United States and Mexico, 2016.

Mexican Secretaria de Economia, using IMAP Database, 2015.

# Reforms

## Mexico's Reforms

- Education
- Telecommunications

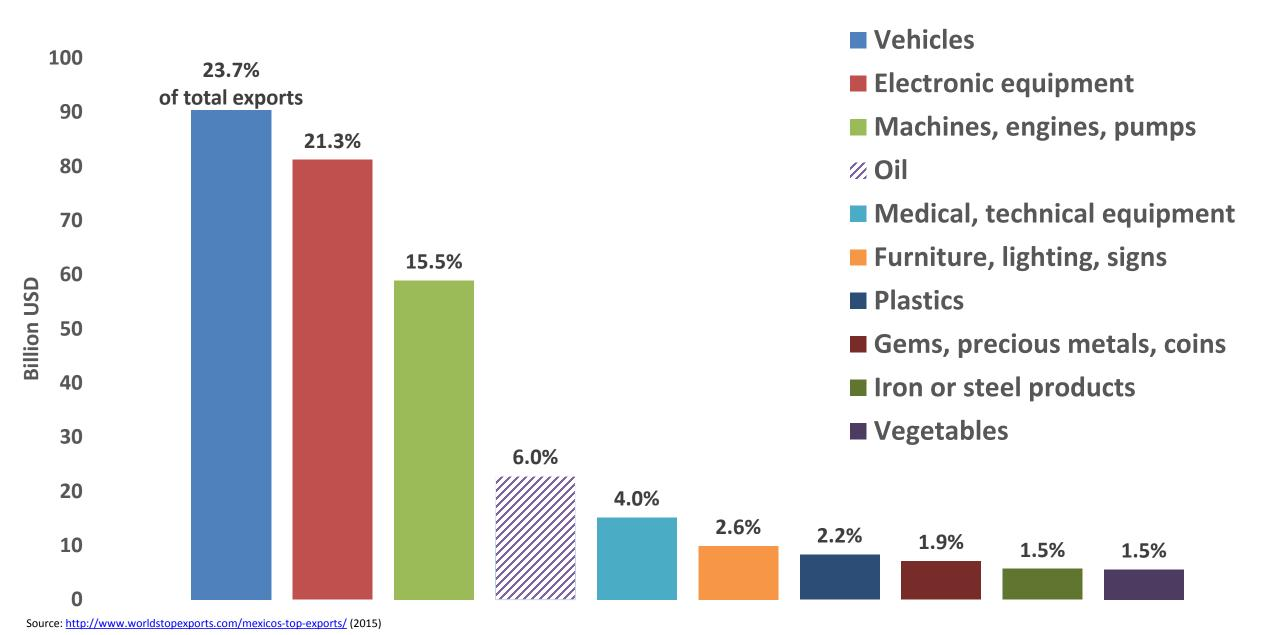


- Energy
- Judicial and Law Enforcement

More partnership with the U.S.



#### Mexico's Top 10 Exports: Manufactured Goods Dominate



# U.S.-Mexico High Level Economic Dialogue (HLED)

#### **U.S.-Mexico High Level Economic Dialogue (HLED)**

#### Agenda Items



- Improving border infrastructure, processes and waiting times
  - Planning for transportation routes
  - Energy standards and regulations
  - More student and researcher exchanges
    - Encouraging innovation
- Protecting the environment and combating climate change
  - Involving border communities

#### **Accomplishments**



- Civil aviation agreement
- Infrastructure on the border
- Prioritizing future border infrastructure projects
  - Pilot pre-inspection facilities for cargo
    - Industry and business cluster maps
  - Cooperation among Regulatory Authorities
  - Energy and Climate Change Working Group
    - Process for stakeholder input

# **Energy and the Environment**

# Bilateral and Trilateral Cooperation in Energy and the Environment

- North American Climate, Clean Energy and Environment Partnership and Action Plan:
  - ✓ Set shared goal of 50% clean power generation by 2025
  - ✓ Committed to reduce 40% 45% methane emissions by 2025
  - ✓ Promoting energy efficiency standards for vehicles and appliances
  - ✓ Encouraging renewable energy
  - ✓ Strengthening energy security
  - ✓ Cooperate to phase out hydrofluorocarbons and reduce aircraft and black carbon emissions
- U.S. and Mexico work to protect border environment, river basins, and endangered species

# Saving the Monarchs' Flyways and Habitat



# Border Management Licit and Illicit Flows

### Moving toward Co-Management of the Border



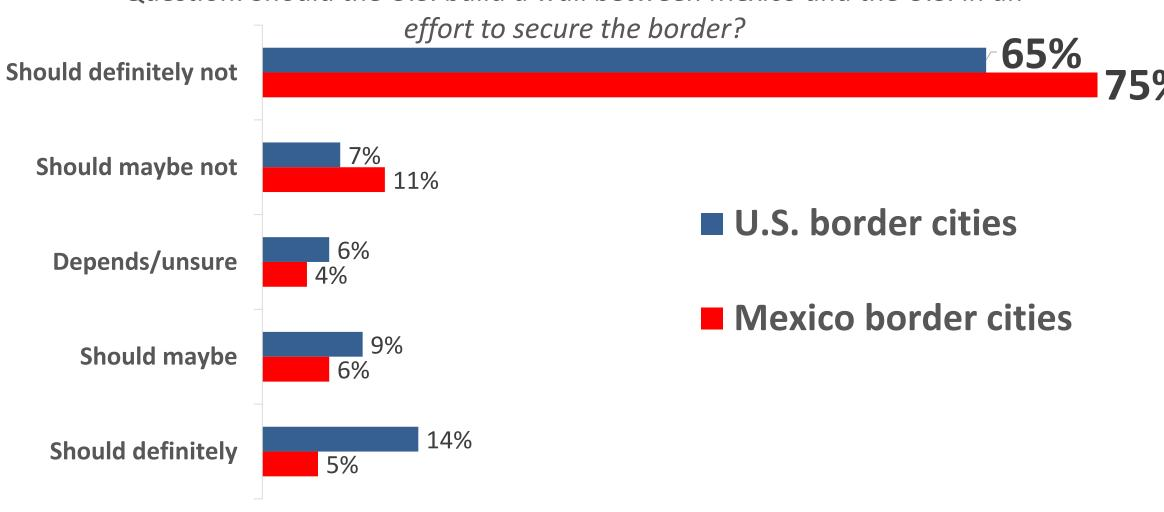
## Moving from blame to "shared responsibilities"

- Making the border more open to legitimate trade and commerce
- New mechanisms to communicate and coordinate about countering illicit trade and travel
- Steps to increase security and reduce cross-border violence
- New program to share information on border crossers via shared radio-frequency identification system
- Trilateral Trusted Traveler Program in action by the end of 2016

# Border Residents Do Not Want a Wall

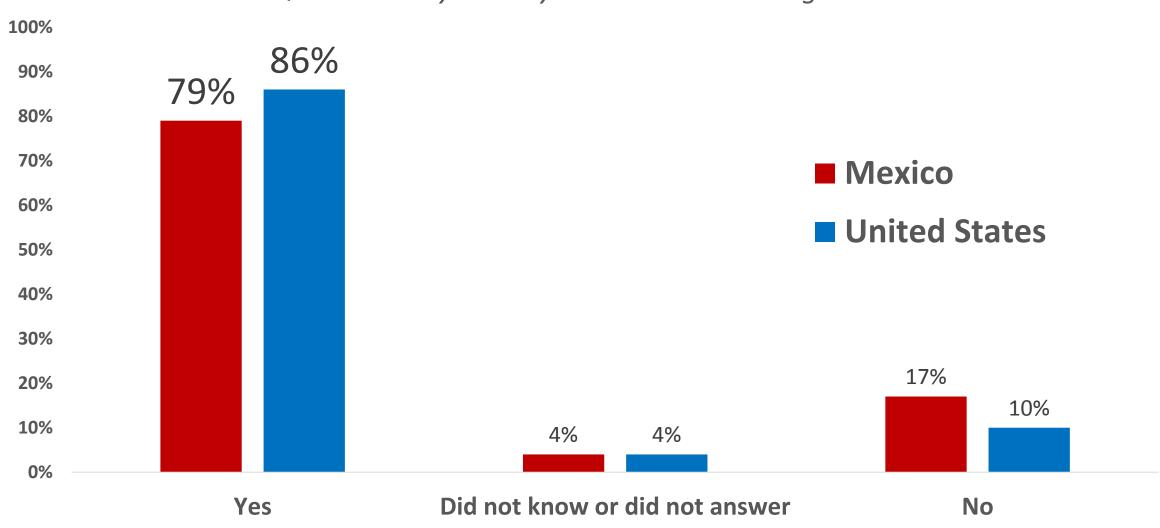
### Border Poll Spring 2016: Border wall to secure border





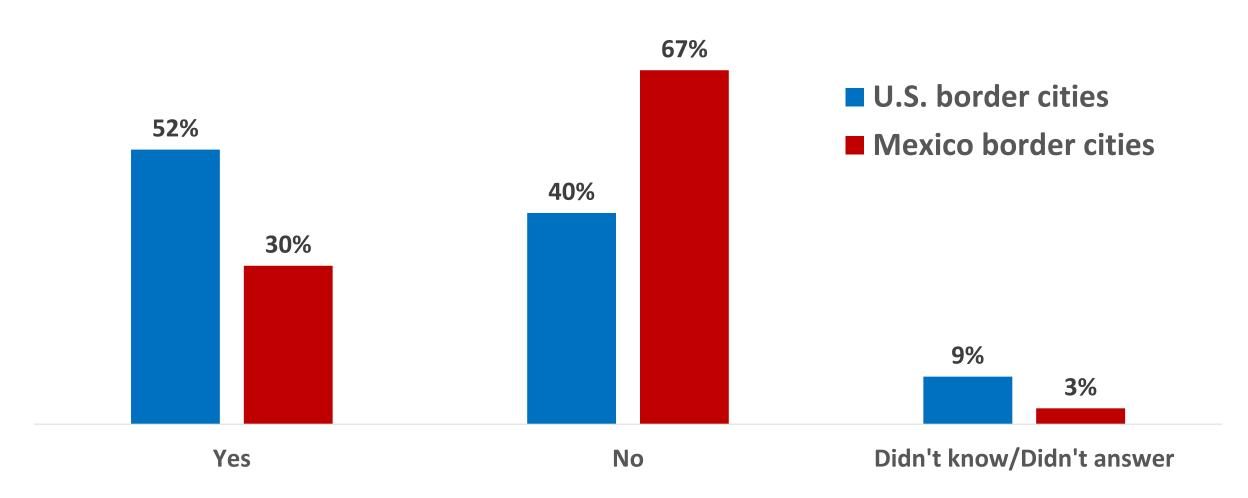
### Border Poll Spring 2016: Cross-border neighbors

Question: Do you like your cross-border neighbors?



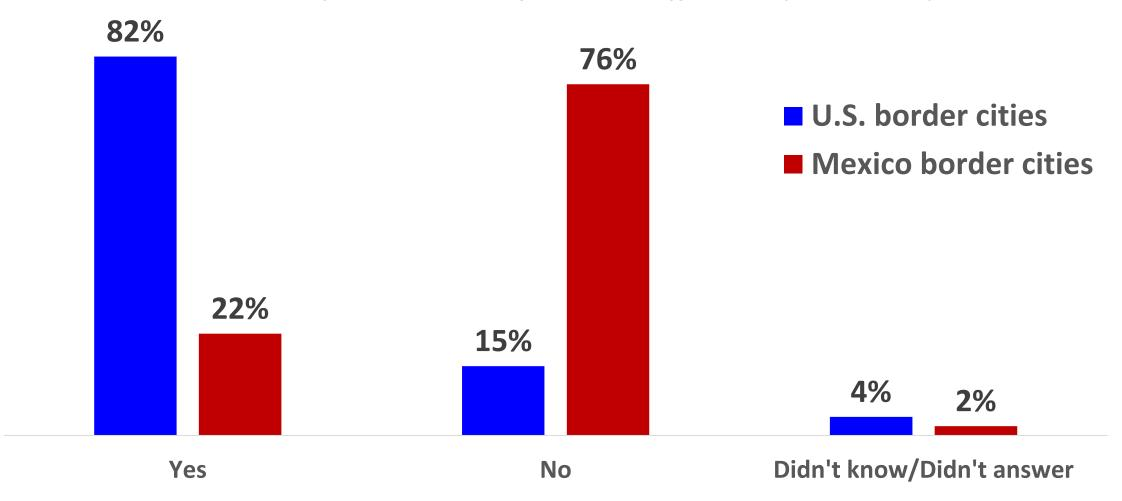
#### Border Poll Spring 2016: Progress against drug trafficking

Question: Do you think progress is being made against drug trafficking?

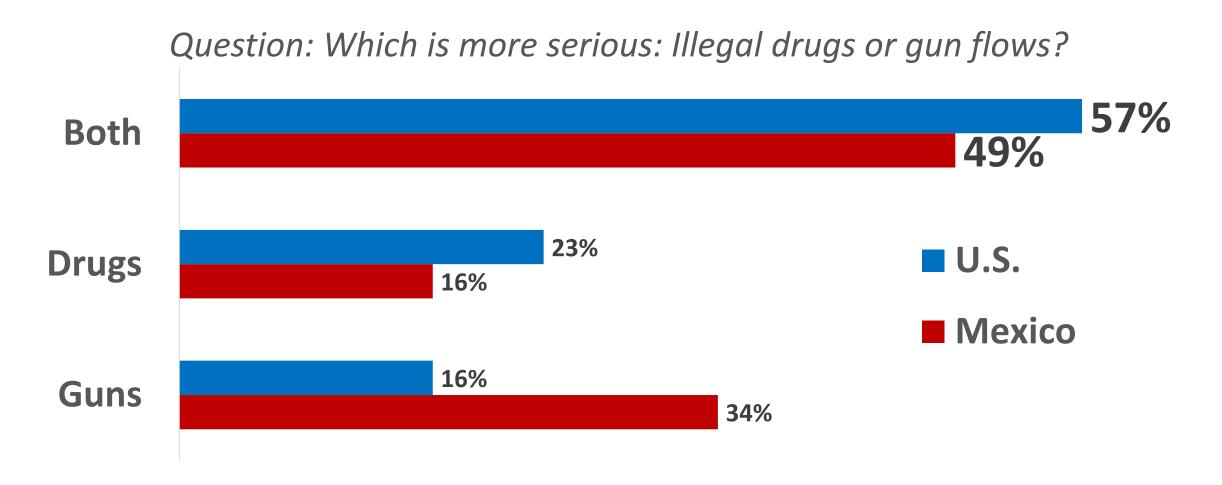


### Border Poll Spring 2016: Trust in law enforcement

Question: Do you trust law enforcement officers in your country?

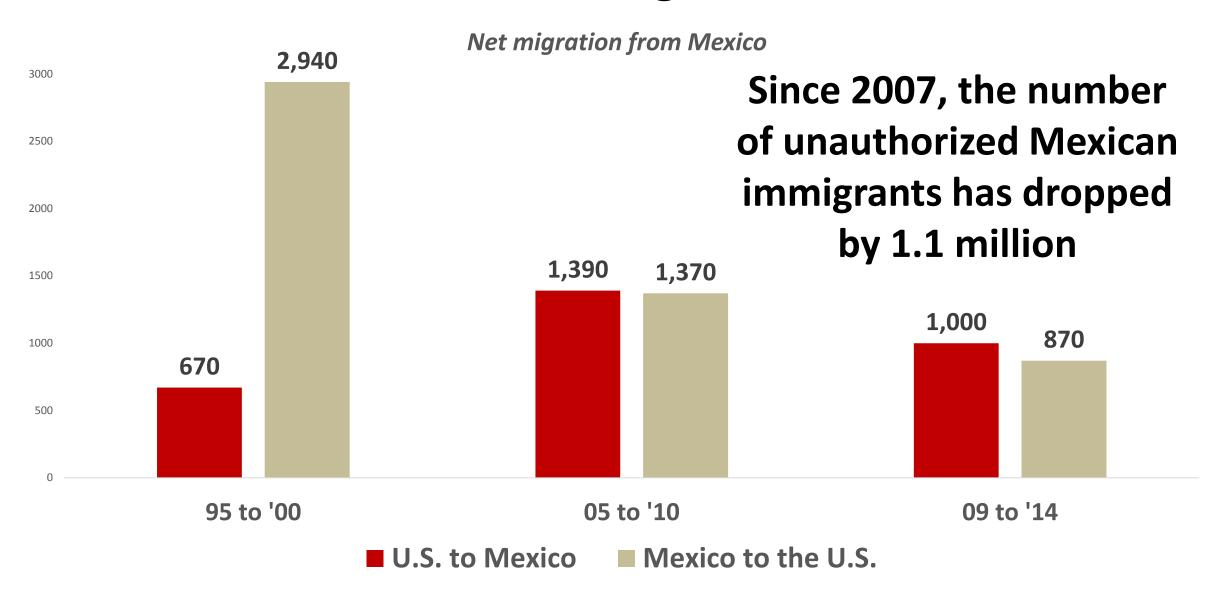


### Border Poll Spring 2016: Illegal drugs or gun flows



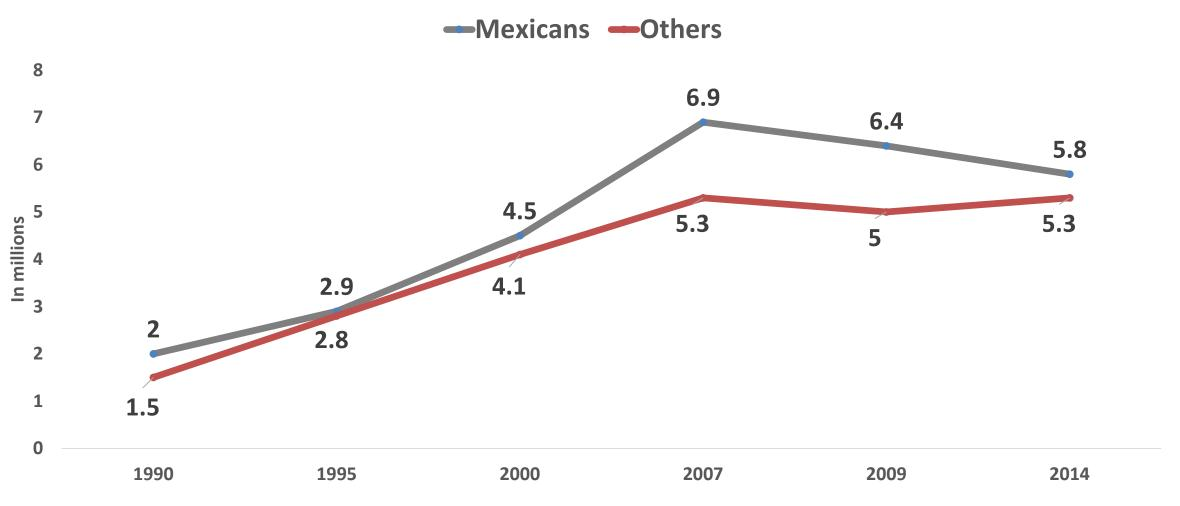
# Migrant Flows

### **Mexican Migration**

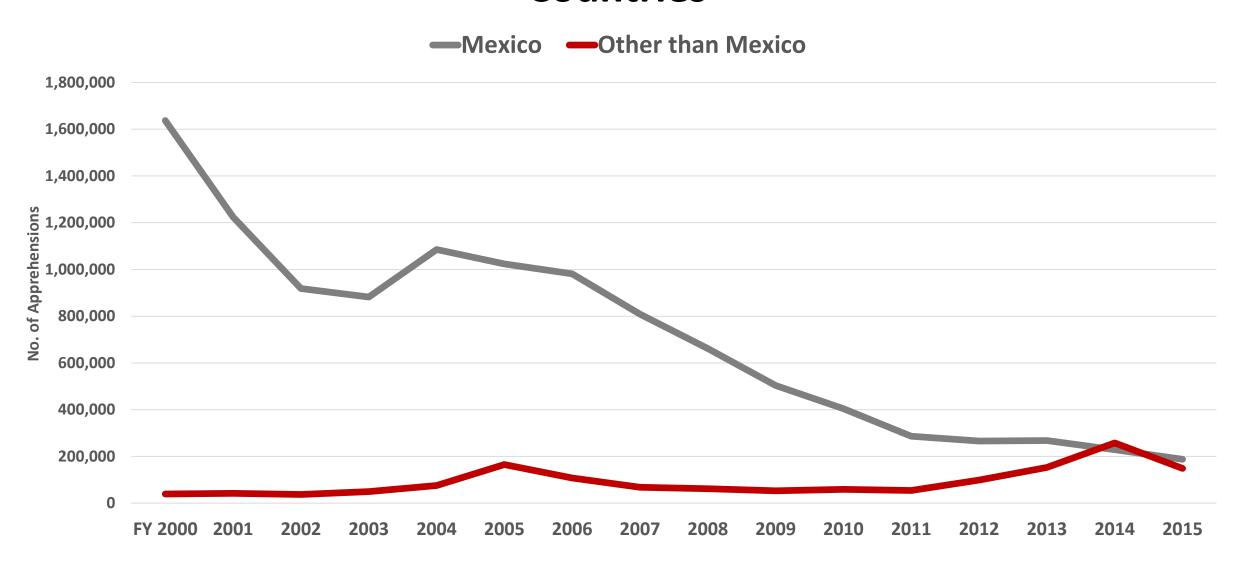




# Number of Unauthorized Immigrants in the US – drop since 2007



# U.S. Border Patrol Apprehensions from Mexico and Other Countries





### Migration from Mexico has decreased to historic lows

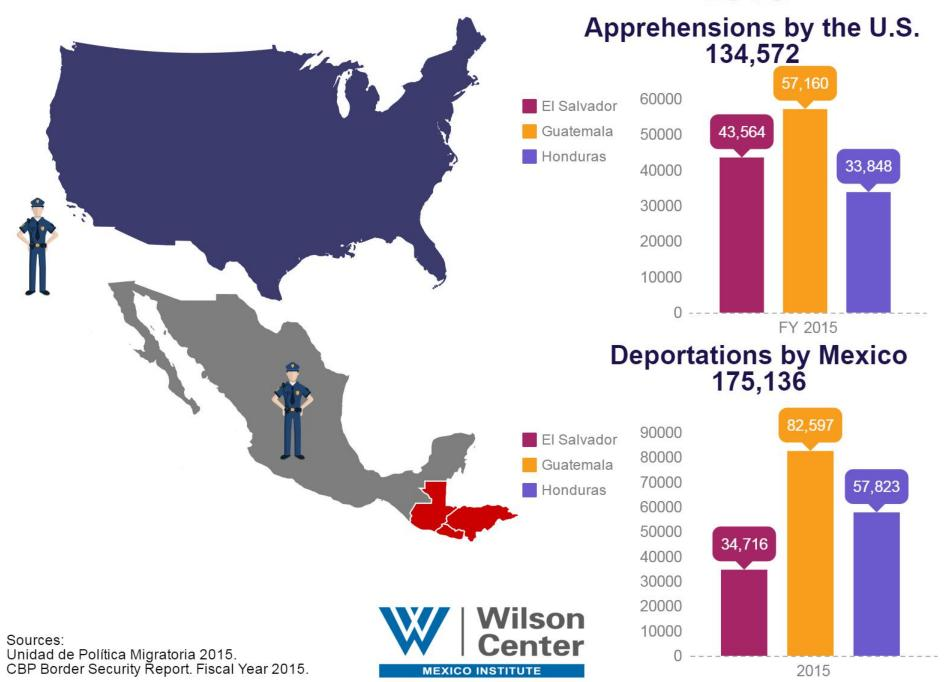
Migration from
El Salvador, Guatemala
and Honduras
has significantly increased



Since 2010

The United States and Mexico have apprehended 1 million people from El Salvador, Guatemala and Honduras, and have deported more than 800,000





# Security and Justice

## Law Enforcement and Justice Cooperation

Mérida Initiative

U.S.-Mexican Defense Dialogue

Bilateral Security Coordination Group

### Mérida Initiative: The Four Pillars

- 1. Disrupting the operational capacity of organized crime
  - 2. Institutionalizing reforms to sustain the rule of law and respect for human rights in Mexico
    - 3. Creating a "21st Century Border"
    - 4. Building strong and resilient communities

#### Mérida Initiative

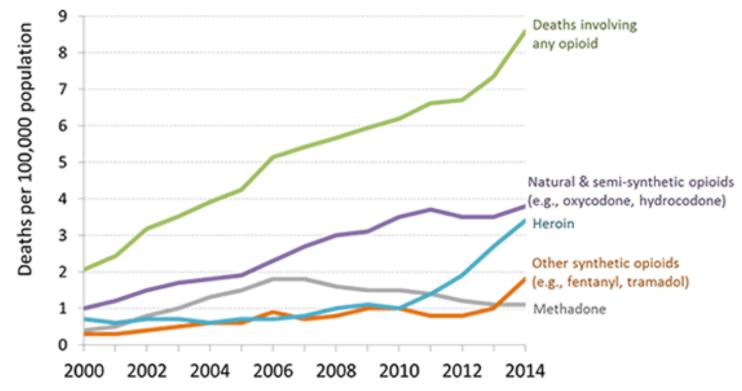
- •\$2.3 billion appropriated since 2008.
- •\$1.5 billion already spent on training and equipment.

Mexico is spending is 10 times more

### **U.S. Opioid Crisis**

#### Opioid overdoses driving increase in drug overdoses overall





Centers for Disease Control and Prevention. Increases in Drug and

SOURCE:

Prevention. Increases in Drug and Opioid Overdose Deaths –

United States, 2000 to 2014.

MMWR 2015. www.cdc.gov/drugoverdose



### **U.S.** Opioid Crisis

- Users of opium derivatives includes over 5% of the U.S., as of 2013.
- Since 1999, the number of overdose deaths involving opioids has quadrupled.
- Mexican opium and heroin production has grown substantially, as has production of illicit opioids, e.g., Fenantyl.

In June 2016, Presidents Peña Nieto and Obama launched a working group on drug priorities and dismantling criminal networks.

# Long-Term Effort

### **Positive Trends**

- Justice system reform in Mexico: From an inquisitorial to an adversarial system
- Recent Mexican anti-corruption legislation
- Civil society and private sector are demanding change

#### **Tasks Ahead**



- **Bilateral:** Better law enforcement and justice cooperation against drug trade, illicit money, illegal arms and migrant smuggling.
- In Mexico: Better efforts to fight crime, corruption, impunity and assure respect for human rights.
- In Mexico: Reducing poverty levels and regional inequalities.
- In the U.S.: Immigration reform and an agreed approach to trade.

# A Stronger Partnership with Mexico

### **Building Partnership with Mexico, Not Walls**



- Better to have a prosperous, cooperative neighbor.
- Further develop complimentary nature of our economies and strengthen our continental production platform.
- Create a more efficient and secure border.
- Deepen collaborative, effective law enforcement efforts.

# Building a Partnership with Mexico



E. Anthony Wayne

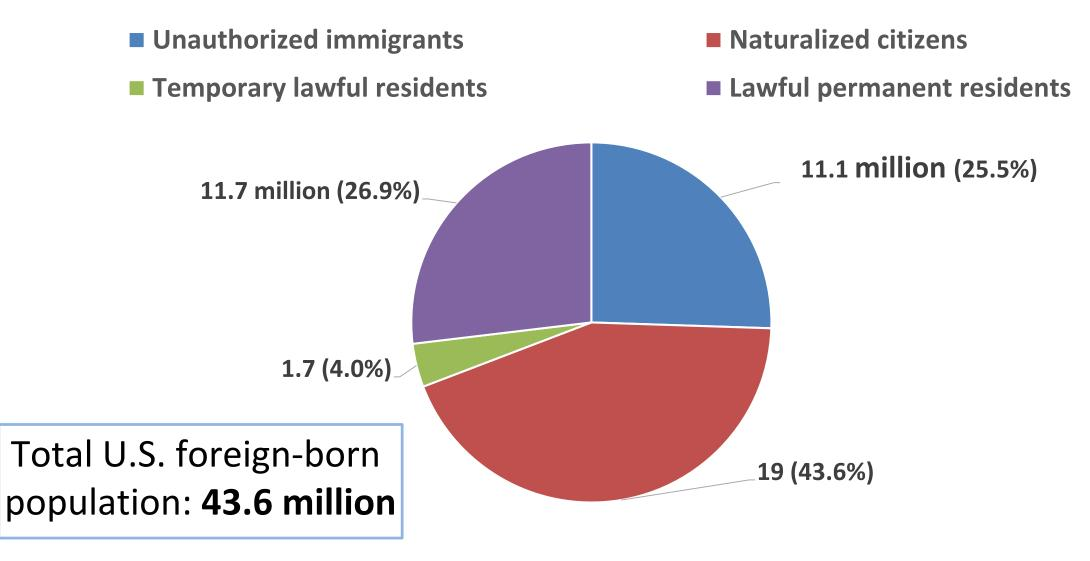
Career Ambassador (ret.)

Public Policy Fellow at the Wilson Center

wayneea@gmail.com



## Foreign-born population estimates, 2014



# Mexican Companies with Operations IN THE UNITED STATES





Mexican companies in the United States are active in the following sectors:



#### Food & Beverages

World's largest baking company (Bimbo) and largest dairy company in Latin America (Lala)



#### IT & Telecom

Largest media companies in Spanish (Televisa & Azteca América) and 4th largest mobile network operator (América Móvil)



#### Cement

Second largest building materials company in the world (CEMEX)



#### High Tech

Including radio-frequency identification and electromagnetic field technologies



#### **Auto Parts**

One of the largest brake manufacturers (Rassini); One out of every four new vehicles sold worldwide has a Nemak component



#### **Building materials**

Two of the major copper producers in the world (ASARCO & Southern Copper Corporation)



#### Hydrocarbons & Petrochemicals

Largest producer of PTA and PET in the continent (Alpek)



#### Banking & Financial Services

Largest payday loan company in the United States (Advance America)





Mexican foreign direct investment in the United States has quadrupled since 2005 Mexican investment in the United States supports more than 123,000 jobs.



#### **Bush Center: North America Competiveness Score Card**

#### **Key Comparisons**





#### North America (B+) and APEC (B)

APEC'S core strength is having the North American economies as members.





#### North America (B+) and European Union (B)

North America and the European Union are two of the most modern, developed trading blocs in the world, but North America has a healthy lead on the Scorecard.

#### **Bush Center: North America Competiveness Score Card**





#### North America (B+) and APEC (B)

APEC'S core strength is having the North American economies as members.





#### North America (B+) and European Union (B)

North America and the European Union are two of the most modern, developed trading blocs in the world, but North America has a healthy lead on the Scorecard.





#### North America (B+) and Mercosur (D-)

North America consistently scores better than Mercosur—40–60 points better in four of the Scorecard's six categories.





#### North America (B+) and Pacific Alliance (C+)

North America holds a solid lead on the Pacific Alliance. When weighted by GDP, North America rises to an A while the Pacific Alliance drops slightly to a C.

Source: George W Bush Presidential Center at SMU North America Competiveness Score Card (2016)