

Train the Trainer

Patrao
Overview & Training

Becoming a Nandoca Trainer

Developing your Nandocas

- Minimum 3-month tenure
- Performance in current position must be excellent with no active refocus forms received in the past 6 months
- Meets the food and alcohol licensing criteria
- ► Effective written and verbal communication skills
- ▶ Ability to take and give direction and to work in a team environment
- Commitment to quality service, and food and beverage knowledge
- Demonstrates understanding of safety, sanitation and food handling procedures
- Cross Trained in 3 FOH or 3 BOH line positions
- COVID-19 Training Completion 4/4 (5/5 for VA Nandocas)
- ► WND Completion 6 week running total



Hot Spot Reporting

Validating Qualifiers





2 Users

3

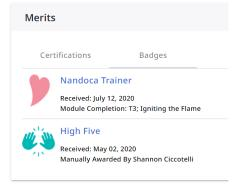
Shannon

4





5



Manually Mark a Module Complete

| Bing, Bing_ Phone Service | Completed Aug 3, 2020 | Edit | V
| 25 points | Completed Aug 3, 2020 | Edit | V
| Completed Aug 3, 2020 | Compl

7 Show All

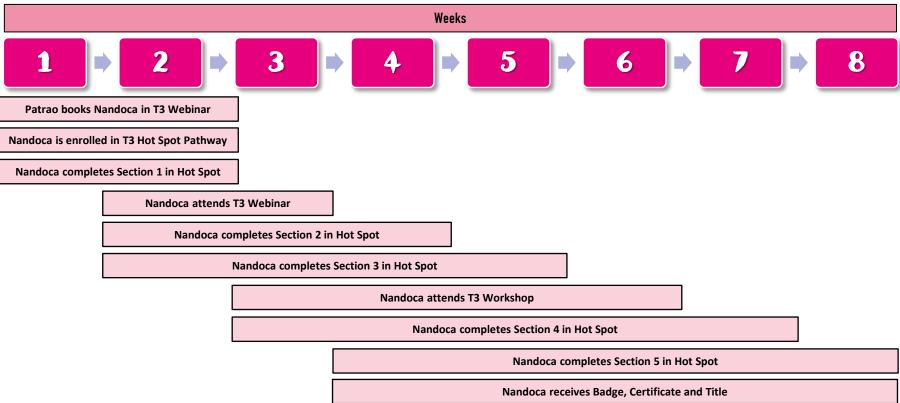
8

WND



T3 Pathway Timeline





▼ T3 Hot Spot Learning; Igniting the Flame



Section Breakdown

1



>

3





5

Pre-Webinar Lessons

Homework Assignment

Required Webinar Attendance

> Knowledge Check

Webinar Feedback Pre-Workshop Lessons

Homework Assignment Required Workshop Attendance

Knowledge Check

Workshop Feedback Post-Workshop Homework Assignment; Field Based Knowledge Application

Patrao Validation



First Steps

Patrao books Nandoca into events









Nando's is unique. It is really hard to learn the quirks and details of our service, food and family. We rely on our Nandoca Trainers to welcome our newbies and ignite their passion for all things Nando's. How do they become such experts on teaching and training? Our Nandoca Trainers first become students!

If your Nancoda is ready to start their Igniting the Flame journey to become a Nandoca Trainer, book them in one of the Nurturing Greatness webinar options below.

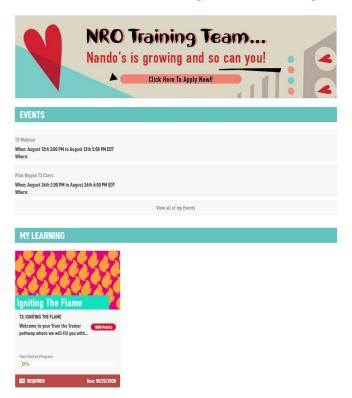
- . Click on "Instructor"
- Click "Add Attendee"
- . Type the name of your Nandoca into the search bar
- · Select your Nandoca by checking the box to the left of their name
- · Click "Save Changes"



Next Steps



Nandoca completes Hot Spot Igniting the Flame pathway



- Enrollment kicks off after Patrao books events
- Events and pathway appear on Home Page
- Allow 24-48 hour turnaround time

Nurturing Greatness Events Logistics

Recap; Things To Know

- Booked by Patrao or T3 Admin
- ► Schedule / Zoom Webinar Log In Link / Learning Content available via Hot Spot
- ► Accessed via phone or tablet/computer (in restaurant on the clock ONLY) with audio capabilities
- Recommendation = 1 Nandoca p/webinar and workshop; 2 Nandcoca max p/webinar and workshop
- Webinars:
 - 1 p/mo
 - Minimum attendance = 2 or cancellation will occur by Friday prior week
 - Max attendance = 6
 - Pre-work to be complete by Monday prior to webinar
- Virtual Workshops:
 - 1 p/mo
 - Minimum attendance = 2 or cancellation will occur by Friday prior week
 - Max attendance = 6
 - Pre-work to be complete by Monday prior to virtual workshop
- ▶ Monday Reporting to highlight pathway status of all enrolled Nandocas as well as due dates

Final Steps

Patrao Validation and Nandoca Trainer Validation

- Complete Nandoca Trainer Validation (on paper) in 1 of 3 offered training scenarios
- ► E Mail Validation and picture of Nandoca to Training Team
- Patrao to celebrate Nandoca in restaurant
- Nandoca Trainer graduations published in WMD/WND with pictures!
- Training Team to change title in Hot Spot accordingly
- ▶ Patrao to reach out to AD / People Team to change pay rate if applicable
- Coming soon = Trainer Uniforms and Trainer Swag!!

Nandoca Trainer Certificate





???

Questions, Concerns and Feedback