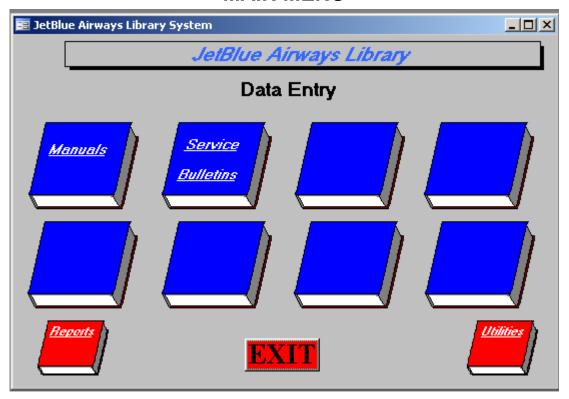
jetBlue

Library Database Quick Reference Guide

March 2007

MAIN MENU



Introduction

The JetBlue Library is a Microsoft Access-based database that manages all Business Partner Manuals received by Technical Publications. The Manuals are cataloged in the Library and placed on BPDOCS (Business Partner Documents) server for use by JetBlue Engineers and Technicians.

Manuals

The Manuals section is the entry point to add, delete or revise Business Partner Manual data.

Service Bulletins

Not used by JetBlue Airways.

Reports

Not used by JetBlue Airways.

Utilities

Not used by JetBlue Airways.

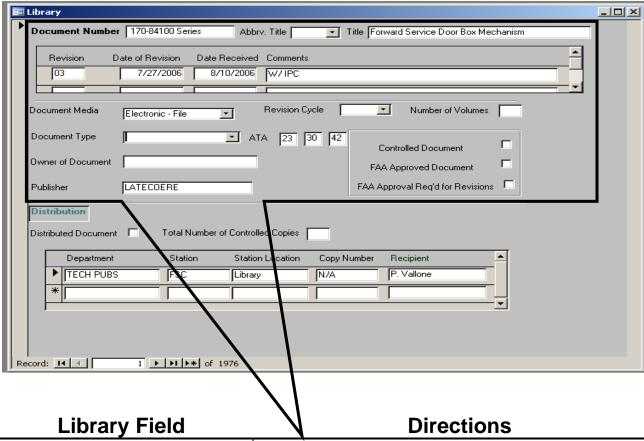
Exit

To Exit the Library, select the Exit Button. This will entirely close the Library and Access.

March 2007 LIB-2



MANUAL LIBRARY

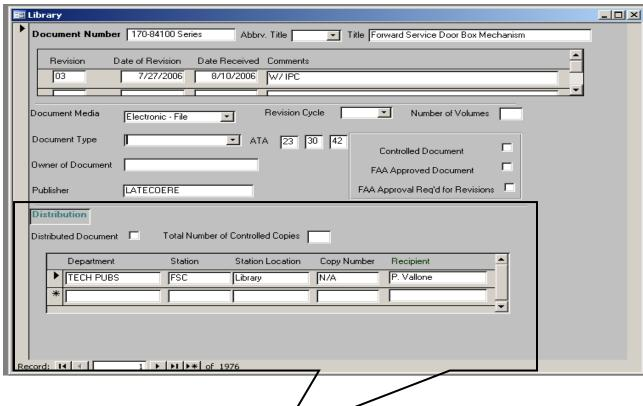


Document Number	Enter the Manual Document or Part Number located on the
	Title Page.
Abbreviated Title	Select the Manual Title type. See the list of Abbreviated
	Titles.
Title	Enter the Manual Title located on the Title Page.
Revision	Enter the Manual Revision No. located on the Record of
	Revision Page.
Date of Revision	Enter the Revision Date from the Record of Revision Page.
Date Received	Enter the date the Manual is received in Technical
	Publications.
Comments	Enter additional comments (i.e., additional Document No.).
Document Media	Select the Manual Document Media type. See list of
	Document Media types.
Revision Cycle	Select the Revision Cycle. See Revision Cycle list.
Number of Volumes	Enter the Number of Volumes received for the Manual.
Document Type	Select the Document Type. See Document Type list.
ATA	Enter the Manual ATA Number.
Owner of Document	Enter the Owner of the Document – if applicable.
Publisher	Enter the Manual Business Partner name.
Controlled Document	Check if the Manual is a Controlled Document.
FAA Approved Document	Check if the Manual is FAA Approved.
FAA Approved Required for Revisions	Check if the Manual requires FAA Approval for Revisions.

March 2007 LIB-3



MANUAL DISTRIBUTION

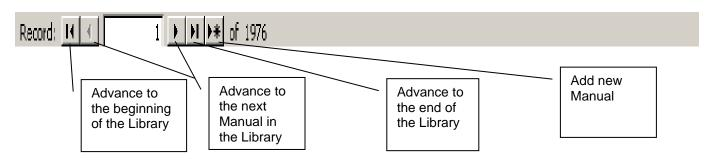


Distribution Field

Directions

Distributed Document	Check if the Manual is Distributed within JetBlue or
	externally.
Total No. of Controlled Copies	Enter the Total No of Controlled Copies circulating.
Department	Enter the Department where the Manual is located.
Station	Enter the Station Facility Code.
Station Location	Enter the Station Location where the Manual is located.
Copy Number	Enter the Manual Copy Number – if applicable.
Recipient	Enter the Manual Recipient Name.

Record Navigation



March 2007 LIB-4

REFERENCE

Abbreviated Title

AMM - Aircraft Maintenance Manual

ASM - Aircraft Schematic Manual

AWL – Aircraft Wiring List

AWM - Aircraft Wiring Manual

CMM - Component Maintenance Manual

EMM – Engine Maintenance Manual

SRM - Structural Repair Manual

WBM - Weight and Balance Manual

WDM - Wiring Diagram Manual

WSM - Wiring Schematic Manual

Document Type

Aircraft Maintenance Engineering Flight Operations Ground Operations Training

Document Media

Electronic - CD

Electronic - Diskette

Electronic - File

Hard Copy – Binder

Hard Copy - Bound

Microfiche

Microfilm

SGML - Tape

Revision Cycle

A/R – As Revised