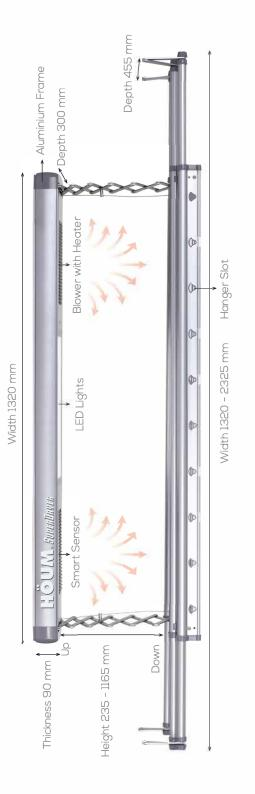
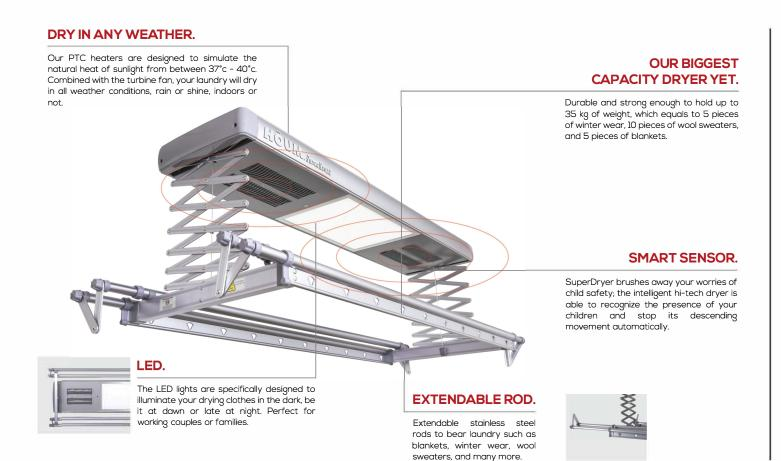
DIMENSION DIAGRAM.









OVERVIEW



COST SAVING



SAVES SPACE



COMPLETELY SAFE TO USE



OF FABRIC



WRINKLE-FREE



SILENT OPERATION




HUGE LOAD CAPACITY



VERSATILE & FLEXIBLE

REMOTE CONTROL

Simple and elegant, our convenient remote control puts you in charge up to 30 meters!



SPECIFICATIONS

Model	SD-230DC
Main Unit (WxDxH)	1320X300X90 mm
Rod	1270 mm
Rod (Full Extension)	2325 mm
Max. Loading Weight	35.0 kg
LED Lights	12 W
Heater Fan	855 W
Auto Timer	2-3 hours
Weight	17 kg

